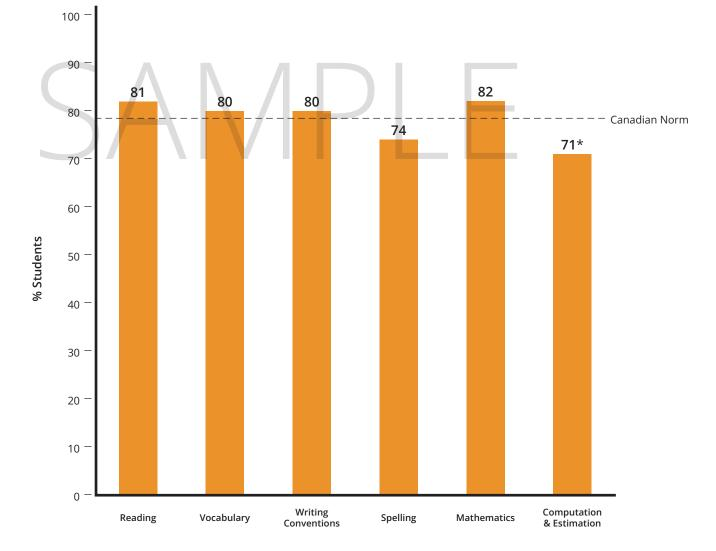


## **Norm-Referenced Scores**

### SPRINGFIELD SCHOOL

Grade 6, Fall

### Percentage of Students at Stanines 4 to 9



## School Summary

Grade:	6.1
Test Date:	2021/10/10
School:	SPRINGFIELD SCHOOL
District:	SPRINGFIELD VALLEY SD





## **Norm-Referenced Scores**

### SPRINGFIELD SCHOOL

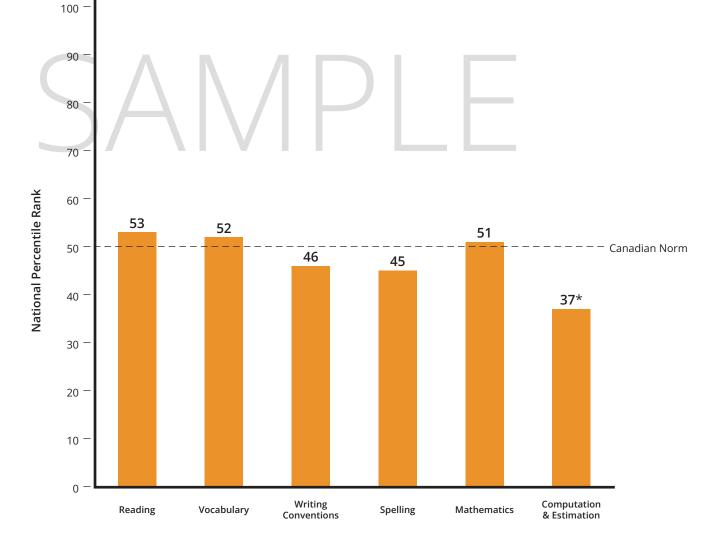
Grade 6, Fall

## School Summary

Grade:	6.1
Test Date:	2021/10/10
School:	SPRINGFIELD SCHOOL
District:	SPRINGFIELD VALLEY SD





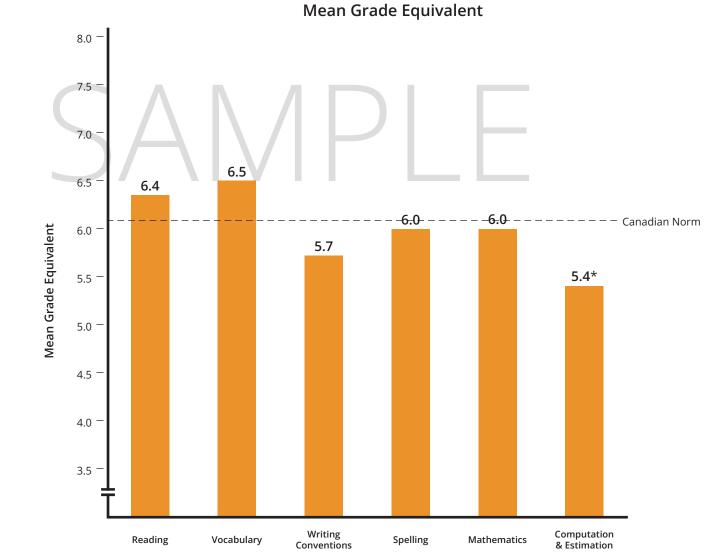




## **Norm-Referenced Scores**

### SPRINGFIELD SCHOOL

Grade 6, Fall



## School Summary

 Grade:
 6.1

 Test Date:
 2021/10/10

 School:
 SPRINGFIELD SCHOOL

 District:
 SPRINGFIELD VALLEY SD





## School Summary

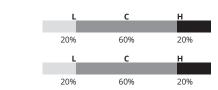
Grade:	6.1
Test Date:	2021/10/10
School:	SPRINGFIELD SCHOOL
District:	SPRINGFIELD VALLEY SD

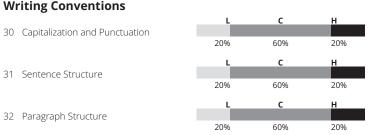
#### **Competency Level**

- H High degree
- **C** Considerable
- L Limited

#### **Simulated Data**

	0	Percentage of Studer	nts 100
Reading		I	
01 Literary Text	L	С	Н
	5%	92%	3%
02 Informational Text	L	С	Н
	10%	90%	0%
03 Graphic Text	L	С	H
	0%	80%	20%
04 Explicit	L	. <u>с</u>	H
	20%		20%
05 Implicit			н
	20%		20%
06 Critical Analysis			H
	20%		20%
07 Form and Style	L		Н
	20%	60%	20%







31 Sentence Structure

Writing Conventions

Vocabulary

25 General

26 Specialized

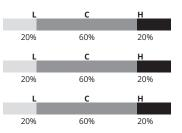


# Mathematics 52 Number 54 Patterns and Relations 56 Statistics and Probability 57 Shape and Space 58 Knowledge 59 Thinking

60 Application


Strengths and Needs

#### Percentage of Students 100 С н н 20% 60% 20% С н 20% 60% 20% с L н 20% 60% 20% с н н 20% 60% 20%



#### **Computation and Estimation**

- 72 Mental Math and Estimation
- 76 Computation with Context
- 78 Computation without Context



#### Spelling

35 Spelling